

3125, chemin Capelton

Website: www.northhatley.org
Telephone 819 842-2754





Municipal council and staff members wish you the best for the coming year.

May your Holiday Season be filled with peace, hope and love.

Info Village Page 2

The Municipality at your service

Mayor

Marcella Davis-Gerrish

Councillor, seat #1

Michel Desrosiers

Councillor, seat #2

Carrol Haller

Councillor, seat #3

Danielle Dupré

Councillor, seat #4

Elizabeth Fee

Councillor, seat #5

David Wilson

Councillor, seat #6

Andrew Pelletier

Director General and Clerk, Emergency Measures Coordinator, Access to records,

Manager of the dam

Benoit Tremblay

Assistant Director General

Bruno Bélisle

Accounting Assistant

Marie-Pier Roy

Inspector – Building and Environment

Mathieu Abran

Simon Provencal

Administrative assistant

Marie-Chantal Giguère

Coordinator - Public Works

Jean-François Salaun

Employees - Public Works

Scot Fergusson

Jonathan Paré

Business hours

Monday, Tuesday and Thursday

8 a. m. to 12 p.m. and

1 p.m. to 4:30 p.m.

Wednesday and Friday

8 a.m. to 12 p.m.

Contact us

3125 Capelton Road

North Hatley (Québec) JOB 2C0 Email: info@northhatley.org

Phone: 819 842-2754 Fax: 819 842-4501

Website: www.northhatley.org

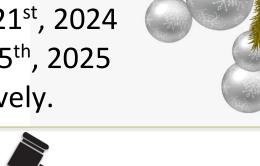
Important numbers

Emergency 911

SQ 310-4141 or *4141 (cell)

Road conditions: 511 Urgences-santé: 811 Improvements are still underway at the Town Hall. We remind you that our offices are currently located at 332, chemin de la Rivière

The municipal office will be closed from December 21st, 2024 to January 5th, 2025 inclusively.





Municipal Council Meetings

Regular Council Meetings for 2025 will be held on:

January 13 July 7 February 9 august 4

March 3 September 8

April 7 October 1st (Wednesday)

May 5 Municipal elections

June 2 December 1
December 17 (Budget)

The meetings begin at 7 p.m. and are held at Sainte-Elisaabeth Church 3115, Capelton road

Stay informed on current issues and happenings by subscribing to the Newsletter on the main page of the municipal website -

www.northhatley.org

Page 3 Info Village



Fire Prevention is

YOUR RESPONSIBILITY!

10 FIRE-PREVENTION TIPS



- Install a smoke detector on each floor, including the basement.
- Choose a photoelectric cell model, which triggers fewer unnecessary alarms.
- Change the detector according to the replacement date that the manufacturer indicates on the case.



- Locate two possible exits.
- Identify an assembly point located outside and inform all the occupants of the residence.
- · Rehearse with all the occupants the steps to be followed during an evacuation in case of fire.



- Close the doors behind you to prevent flames and smoke from spreading to other rooms or into other dwellings.
- Dial 911 once you are outside your residence.



SMOKERS' ITEMS

- Do not throw cigarette butts into flowerpots or on mulch.
- Place butts in a metal container.



Move curtains or furniture at least 10 cm from radiators, electric baseboard heating units or any other heat source.



- Have a master electrician carry out the electrical installation in your residence.
- Use electrical appliances approved in Canada and bearing the CSA and ULC marks.





CARBON MONOXIDE

- Install a carbon monoxide detector if your garage adjoins your residence or if you use non-electric heating or
- Follow the manufacturer's instructions to install the carbon monoxide detector.



- Constantly monitor food that is cooking and use a timer.
- Never heat oil in any type of cauldron to fry foods. Use a thermostat-controlled deep fryer.



Have an expert inspect and sweep your chimney once a year, before the heating season begins. The same applies to the outlet pipes of pellet fireplaces.



- Let hot ashes cool off outside in a metal container with a metal lid.
- · Wait at least seven days before transferring them to a trash bin.

In collaboration with your fire safety service

Québec.ca/prevention-incendies





Info Village Page 4

Winter reminders



Outside of our opening hours, it is always possible to contact the public works team by calling us at (819) 842-2754 and choosing option 1.

Only available for emergencies concerning the public works (a water main break, a climate emergency, etc.)

For a dead deer, please contact Récupération Maillé at 819 847-4907

Your chimney must be clean for the free passage of combustion gases and... for Santa Claus!

If you haven't already done it, have your chimney swept. Especially if you are heating with wood!

The use of chimney sweep logs does not replace the need to hire the services of a professional chimney sweep every year. The Fire Department recommends that you use a certified chimney sweep from the Association of Heating Professionals







Overnight Parking

A reminder that in keeping with By-law # 2018-611, overnight parking is prohibited on all public roads and in the municipal parking lot during the winter season, from November 1 to April 1, between 11 p.m. and 8 a.m.

Illegally parked vehicles will be towed away at the owner's expense and be subject to a fine.

We thank you for your cooperation.



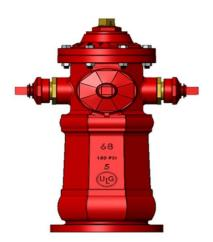
Snow removal

Please note that in accordance with municipal regulation, it is forbidden to dump snow from your property onto the road and sidewalks, into ditches and the lake, or onto any municipal property.

Please do not leave your garbage and recycling bins at the side of the road so as not to hinder snow removal and to avoid damage to your bins.



Info Village Page 5





Clear Access to Fire Hydrants

The Fire Department and Public Works wish to remind you that it is very mportant that access to fire hydrants

[1-metre circumference around the hydrant) always be cleared of snow from your property.

Quick access to the hydrants in the event of an emergency is always essential.



And for a white... and green Christmas

RECYCLE, COMPOST, DISPOSE

7ABC des bacs - Bien trier, ce n'est pas compliqué

Compost bin

- Soiled paper tablecloths;
- Paper napkins;
- NON-laminated paper plates;
- Compostable dishes identifed as such



Trash bin



- Garland (metallic or laminated)
- Wrapping paper (metallic or laminated)
- Gift bags (metallic or laminated)
- Christmas lights (recyclable at ecocentres)
- Artificial Christmas tree (recyclable at ecocentres)

Recycling bin

- Tissue paper
- Cork * New as of January 1st, 2025
- Plastic tablecloth (cleaned and placed in a plastic bag)
- NON-laminated paper gift bags (with ribbon or cord handle removed).



Page 6 Info Village



EXECUTE CHRISTMAS TREES

- If you are using a natural tree, it is preferable to choose a freshly-cut tree. The needles are green and do not fall off easily
- Always shut off the lights when you leave your home
- Install the tree at least 1 meter from any heat source
- Never decorate the tree with real candles
- Place the tree in a water recipient that is always kept full
- Slice off the bottom of the tree, even if you bought it pre-cut. The new cut will help the tree absorb humidity



Pick-up day: January 10

VISIT FROM SANTA CLAUS



Come and meet Santa Claus

Dreamland park Sunday, December 22nd From 4 p. m.

Page7 Info Village



... AND BECAUSE GIVING IS AS MUCH FUN AS RECEIVING



Senior Services

- Meals on wheels (Monday and Wednesday)
- Blood pressure clinic
- Foot care clinic
- Friendly visits
- Community meals
- Social events
- Shopping
- Support for caregivers

For more information, please contact Community Aid at 819 821-4779

FAMILLES D'ACCUEIL RECHERCHÉES

Pour enfants et adultes

Participez à l'une de nos séances d'information

Inscription: santeestrie.qc.ca/famille-accueil

CIUSSS de l'Estrie - CHUS



Info Village Page 8

A printed version will be sent by mail. Please note that there may be delays due to the Canada Post work stoppage in recent weeks.



2025 COLLECTION CALENDAR

JANUARY							
Sun.	Mon.	Tue.	Wen.	Thu.	Fri.	Sat.	
			1	2	3	4	
5	6	7	8	9	4	11	
12	13	14	15	16	17	18	
19	20	21	22	23	24	25	
26	27	28	29	30	31		

FEBRUARY								
Sun.	Mon.	Tue.	Wen.	Thu.	Fri.	Sat.		
						1		
2	3	4	5	6		8		
9	10	11	12	13	14	15		
16	17	18	19	20	21	22		
23	24	25	26	27	28			

MARCH								
Sun.	Mon.	Tue.	Wen.	Thu.	Fri.	Sat.		
						1		
2	3	4	5	6	7	8		
9	10	11	12	13	14	15		
16	17	18	19	20	21	22		
23	24	25	26	27	28	29		
30	31							

Sun.	Mon.	Tue.	Wen.	Thu.	Fri.	Sat.
		1	2	3		5
6	7	8	9	10	11	12
13	14	15	16	17	18	19
20	21	22	23	24	25	26
27	28	29	30			

MAY								
Sun.	Mon.	Tue.	Wen.	Thu.	Fri.	Sat.		
				1		3		
4	5	6	7	8	9	10		
11	12	13	14	15	16	17		
18	19	20	21	22	23	24		
25	26	27	28	29	30	31		

JUNE								
Sun.	Mon.	Tue.	Wen.	Thu.	Fri.	Sat.		
1	2	3	4	5		7		
8	9	10	11	12	13	14		
15	16	17	18	19		21		
22	23	24	25	26	27	28		
29	30							

JULY								
Sun.	Mon.	Tue.	Wen.	Thu.	Fri.	Sat.		
		1	2	3		5		
6	7	8	9	10	11	12		
13	14	15	16	17	18	19		
20	21	22	23	24	25	26		
27	28	29	30	31				

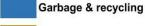
AUGUST							
Sun.	Mon.	Tue.	Wen.	Thu.	Fri.	Sat.	
						2	
3	4	5	6	7		9	
10	11	12	13	14	15	16	
17	18	19	20	21	22	23	
24	25	26	27	28	29	30	
31							

	SEPTEMBER							
Sun.	Mon.	Tue.	Wen.	Thu.	Fri.	Sat.		
	1	2	3	4		6		
7	8	9	10	11	12	13		
14	15	16	17	18	19	20		
21	22	23	24	25	26	27		
28	29	30						

OCTOBER							
Sun.	Mon.	Tue.	Wen.	Thu.	Fri.	Sat.	
			1	2	3	4	
5	6	7	8	9		11	
12	13	14	15	16	17	18	
19	20	21	22	23	24	25	
26	27	28	29	30	31		

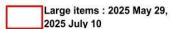
NOVEMBER								
Sun.	Mon.	Tue.	Wen.	Thu.	Fri.	Sat.		
						1		
2	3	4	5	6		8		
9	10	11	12	13	14	15		
16	17	18	19	20	21	22		
23	24	25	26	27	28	29		
30								

Sun.	Mon.	Tue.	Wen.	Thu.	Fri.	Sat
	1	2	3	4		6
7	8	9	10	11	12	13
14	15	16	17	18	19	20
21	22	23	24	25	26	27
28	29	30	31			



Organic waste

Christmas trees: 2025 January 10



Green waste 2025 May 16

Info Village Page 9

A word from the Mayor

As we come to the close of another year, we reflect with gratitude on the strength, resilience, and unity that has defined our community. It has been a year of growth, of overcoming challenges, and of celebrating the beauty of our village and the people who call it home.

On behalf of myself, members of council, and the administrative staff, we would like to extend our warmest wishes to all of you this holiday season. May your holidays be filled with peace, joy, and time well spent with family and friends.

We are grateful for your continued dedication to making North Hatley a wonderful place to live, work, and raise families. As we look forward to the new year, we are excited about the opportunities that await us and the collective efforts we will continue to make in building a stronger, more vibrant community.

Here's to a bright and hopeful 2025—one filled with good health, prosperity, and much happiness for you and your loved ones.

Happy Holidays and a Happy New Year!

Marcella Davis-Gerrish,

